
# **Global Market**

#### **UNIQUE MOBILE SUBSCRIBERS**



#### **MOBILE INTERNET USERS**




4.0bn 5.0bn



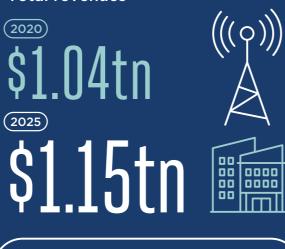
#### **SIM CONNECTIONS**

(excluding licensed cellular IoT)

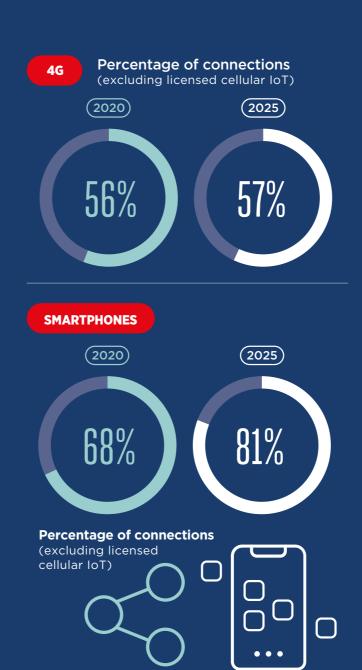


#### **OPERATOR REVENUES AND INVESTMENT**

#### **Total revenues**



Operator capex of **\$900 billion** for the period 2021-2025 (80% on 5G)



# MOBILE INDUSTRY CONTRIBUTION TO GDP




\$4.4tn \$4.0tn

2025 1 D L 21%

Percentage of total connections (excluding licensed cellular IoT)

## INTERNET OF THINGS

Connections



#### **PUBLIC FUNDING**



Mobile ecosystem contribution to public funding

(before regulatory and spectrum fees)

### **EMPLOYMENT**

Jobs directly supported by the mobile ecosystem





+13m jobs supported indirectly